

## **Architectural Letterplate**



### Features

- Modern contemporary designed letterplate Part of the Architectural Door hardware range
- Suits doors 42mm-80mm thick Suitable for a range of doors
- Fully colour matched metal letterplate Quality and durability you can see and feel
- Anti-snap flap opens to 180° with fully sprung return Easier to operate, no broken flaps, even with Sunday papers
- 12" letterplate with a 10" aperture Meets Royal Mail standards, will easily take A4 size post
- Fully Weather Sealed No draft, no rain water
- Secure through fixing ensures letterplate can only be removed from the inside of the house
  Prevents burglars gaining access to the cylinder internally
- Supplied with screw fixings Everything needed for installation included



ETTERNAL DOORS





# FabGFix Letterplates

## **Architectural Letterplate**

#### **Corrosion resistance**

Meets the requirements of BS EN 1670:2007 Grade 5 (480 hours)

#### Operation

Flap cycle tested to 25,000 cycles Conforms to the requirements of BS EN 13724: 2002

#### Performance

Tested as part of a complete door set that successfully achieved PAS24

#### Screws

Includes 2 x M5 x 50mm machine screws, 2 x M5 x 70mm machine screws and 2 screw guides

Material Specification	
Frame and Flap:	High quality Zinc
Coatings:	Hardex Chrome, Hardex Bronze, Hardex Gold, Hardex Graphite and Antique Black.


#### Packaging

Architectural Letterplate

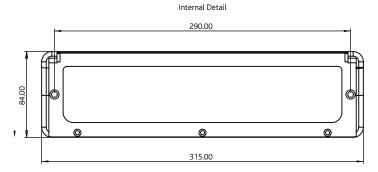
Individually boxed with fixings and care instructions. 10 letterplates in an outer box.

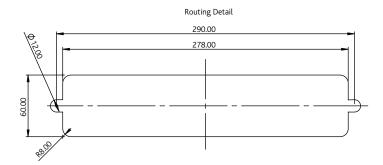
#### Maintenance

For continued protection of the quality finish and appearance, Fab&Fix advise routine cleaning of all our external hardware. Moving parts should also be lightly lubricated at least twice a year. This procedure is particularly essential if products are used within a 25-mile radius of coastal areas or close proximity to building sites or large industrial areas, where more frequent cleaning may be required to prevent the accumulation of corrosive contaminants.



EXTERNAL DOORS





Sleeve Set

5

All dimensions are in mm and are nominal. Fab&Fix reserves the right to change specification without notice It is the responsibility of the door manufacturer to ensure that the finished product meets any required safety and performance specification.

ERA Straight Road, Short Heath, Willenhall, West Midlands WV12 5RA United Kingdom Tel: +44 1922 490049 Fax: +44 1922 494420 info@erahomesecurity.com www.eraeverywhere.com